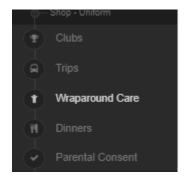
## **Wraparound Care**

The process is exactly the same for **Wraparound Care** as it is for **Clubs**. Your school has the option to create a **Menu Item** on the left hand side of your **MCAS Dashboard** called **Wraparound Care** 

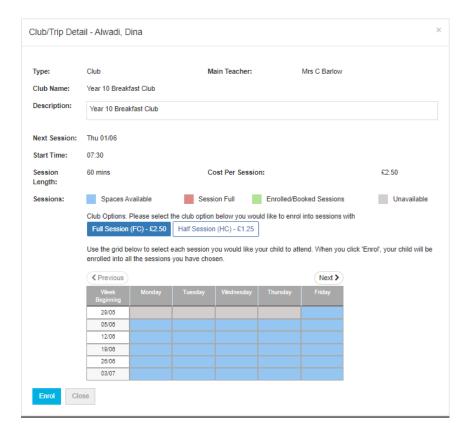


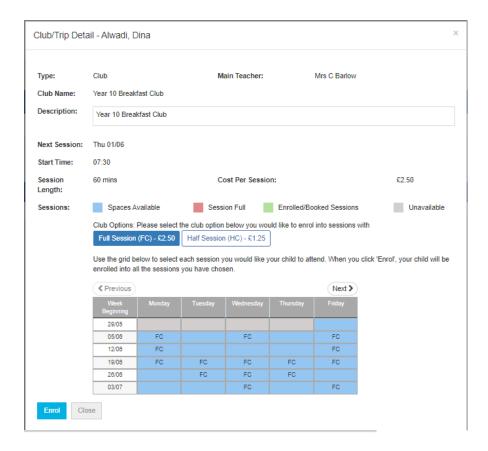


## **Enrol to Sessions**

In this example the school has allowed parents to **Enrol to Sessions** and there is a choice of **Club Options**: Full Session at £2.50 per session or Half Session at £1.25 per session.

Simply click in the **blue** (spaces available) boxes in the grid and then click **Enrol**, click **next** to see the following weeks and so on.







## Confirmation

You are about to enrol your child into 15 sessions.

This will create a balance of £37.50, which you can view in the Outstanding Payments page.

Press Proceed to continue, or Cancel to return to the selection screen.

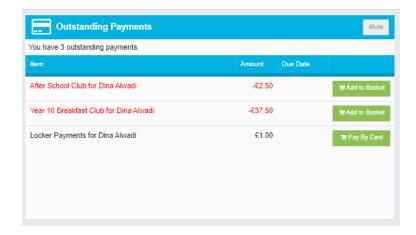


Now when we go back to Wraparound Care we can see the balance with the option to Add to Basket



The **payment** will stay in the **basket** for an amount of time set by your school.

In this example you can also see the payment in Outstanding Payments on the Dashboard



## Click Add to Basket to pay for the Club

If you wish to pay by Childcare Vouchers/Childcare Choices, then make your payment to Hillcross Primary School. Once this has been credited to the school bank account, this will then be updated in Bromcom and the Holiday Club sessions will then be confirmed.